





### **ART & DESIGN**

engage well with.

7

### **INTENT-KS3**

Everything that surrounds us and that we interact with has been touched in some way by Art and Design, and students are encouraged to record their observations as they interact with their environment and stretch their imagination to consider how they can realistically and ethically affect it.

Right from the start of the first term, students are encouraged to explore a range of materials, from watercolours and acrylics to oil pastels and soft pastels, wire mesh and tissue paper. Observational drawing has always been a big part of Art, but many students do not feel confident with their drawing skills, so other media needs to be explored, so that they are provided with an inclusive experience, and can experiment with things that they hadn't considered before, to see where their strengths lie. Not every student will feel comfortable working with every medium, especially our SEND students, but we encourage them to try, and offer a range of alternative things to meet the demands of the National Curriculum, whilst striving to find something they can

Health and safety is an important consideration when using materials, and processes such as lino printing, that are introduced in the latter part of KS3. Literacy is an important part of the curriculum too – being able to discuss, describe and evaluate pieces of art, giving an opinion, what they can see, like and dislike, then relating it to their own lives and experiences, as well as being able to put it in a historical context.

#### Students will develop their KNOWLEDGE of Students will develop their SKILLS in Drawing techniques and using different types Observational drawing linked to a theme of pencils Mixing acrylic paint, specifically primary colours, to produce secondary Traditional colour theory linked to other and tertiary colours, for future painting reference materials that they may use to produce a Mark making with several materials, from pencils to oil pastels colour image Understanding how artists have, and continue to make social comment Using oil pastels, using specific techniques and and document events that go on in the world as a lasting memorial, combining them with other materials relating their work to current issues in the news Black Lives Matter Artists – linking their work Drawing and painting with consideration for accuracy and proportion in to different themes, historical and their subject matter and their use of space and negative space contemporary Using their literacy skills to discuss works of art, and give opinions on what Watercolour and acrylic paint - exploring the they like and dislike characteristics of each media Using media on different surfaces

### Students will develop their KNOWLEDGE of

- Drawing more detailed everyday objects from direct observation, considering highlights and shadows
- Creating textures by using drawing materials
- Paper surfaces and textures moving away from just using cartridge paper, to explore watercolour paper and sugar paper too
- Different contemporary artists within a given theme, looking at their artwork and producing artist copies
- Using acrylic paint to creative effect
- Basic printing techniques such as mono printing and press printing with simple materials
- Gradating watercolours and controlling paint effects as they move from light to dark in their watercolour paintings

# Students will develop their SKILLS in

- More considered mark making techniques such as stippling and cross hatching, using more varied and unusual materials like stick and ink
- Creating a title page to convey the elements of the theme or project being studied, to embody the colour, texture and whole atmosphere of what they will be studying in the introductory page, to draw the viewer in
- Using paper in a more creative way for collage, sculpture and matching the characteristics of the paper with the right paint and relating the work to contemporary artists such as Elizabeth St. Hillaire Nelson
- Discussing artists' work, building on the use of creative and visual language learned in year 7
- Combining materials by drawing over paintings and collages, and layering paint for a more creative and dramatic detailed effect

### Students will develop their KNOWLEDGE of

- The Cubist art movement and how it spread not only throughout Europe but affected art across the world during the early part of the 20<sup>th</sup> Century
- Observational drawing, being selective in how and what marks they use to add detail
- Abstract art and discussing how abstract art can be interpreted and why
- The Pop Art Movement looking again at colour theory and thinking about shapes and logos on products that are easily recognisable
- Printing techniques, including Lino printing understanding the Health and Safety implications as well as using specialist tools to product a lino cut ready for printing.

### Students will develop their SKILLS in

- Choosing different materials to make their own 2D Cubist collage in response to the Cubist movement that they have looked at
- Observational drawing from direct observation and secondary sources interpreting highlights and shadows, and applying different marks and materials to gain the effect that they want
- Abstract mark making and painting with a purpose making marks to represent part of their life, interests and things that they identify with, by undertaking a small project in watercolours
- Using oil pastels in combination with observational drawings of recognisable products, to help them develop a drawing, ready to create a lino print
- Producing a sequence of prints in a variety of colours and being able to write a step by step guide of the procedure, understanding the method as well as the creative side of the process

At KS4 students build on the skills that they have learnt at KS3 but concentrate on the four main assessment objectives set by the exam board. These are broken down into researching, exploring and experimenting by taking inspiration from particular artists, who work with particular media or processes, being able to discuss and annotate their work, and students to link their own visual responses to it. To continue to experiment and explore with new and different materials, building on the foundations of KS3 and also using familiar materials in a new and innovative way. By recording imagery, through drawing, painting and photography — any visual means that are appropriate and being able to annotate and discuss the ideas and processes behind this. Refine and develop the work into a final and personal outcome — producing individual work that responds to a theme, showing development and discussing the intent for the work. Discussing and including work that has been successful, and work that may not have turned out as they might have intended, is valuable documentation of the learning journey at KS4, and all pieces of work have the potential to gain merit, if they are discussed and annotated.

### Students will develop their KNOWLEDGE of

1

0

&

1

1

- Investigating the work and styles of other artists who have worked within a particular theme, by researching on the internet and traditionally in books
- New and innovative processes linked to contemporary artists such as ink and bleach and looking at the commercial applications
- Sculpture by experimenting with materials such as papier mache, modroc, wire mesh and wire, to creative effect
- Their own strengths being able to analyse and evaluate their own work as they go along and recognise what materials they are good at working with

### Students will develop their SKILLS in

- Annotating visual work building on what has been done at KS3 and also evaluating and annotating their own work, with guidance and support
- Developing a basic observational drawing, by moving from pencil, to ink, to paint, to adding fine liner and water, to give a variety of visual refinements
- Using a range of printing techniques building on what they have done at KS3 – by revisiting lino printing and mono printing, and adding carbon printing and poly print to their repertoire
- Becoming more independent when it comes to making choices and researching and investigating the work of others, in preparation for their Externally Set Assignment
- Using a DSLR camera, and being able to set up a basic image to photograph, take the picture, download it and confidently print it out for presentation as primary source research in their sketchbook

### **CURRICULUM LESSONS ALLOCATED OVER THE 2 WEEK TIMETABLE**

Tech/Art- Year 7	Tech/Art- Year 8	Tech/Art- Year 9	GCSE Art-Year 10	GCSE Art-Year 10
4 hours	4 hours	4 hours	6 hours	6 hours

### Qualification gained by the end of year 11: GCSE Art & Design

### Whole school vision links developed in this subject

- Community links with local businesses for mural painting within the community
- Opportunities to work on projects within local primary schools
- Realisation of opportunities by visiting galleries and themed areas which promote wellbeing within the community
- Promotion of high ambition from university visit
- Working with local providers to realise the potential for work experience within the creative industries within the local area

### After school destinations linked to this subject

- Commercial illustrator
- Graphic designer
- Games designer
- Photographer
- Tattoo artist
- Portrait/pet portrait artist
- Sculptor/wood turner
- Art technician
- Art restoration

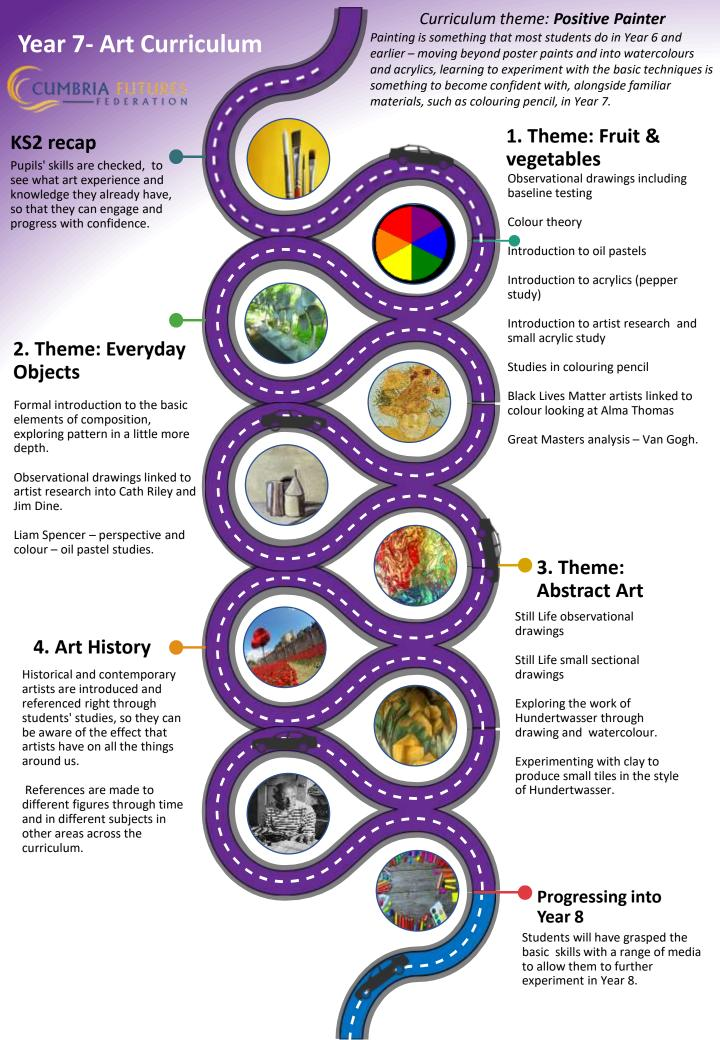
- Museum curation
- Graffiti artist
- Ceramicist
- Textile design
- Animation and moving image/ film making
- Fashion design
- Architect
  - Teacher/lecturer

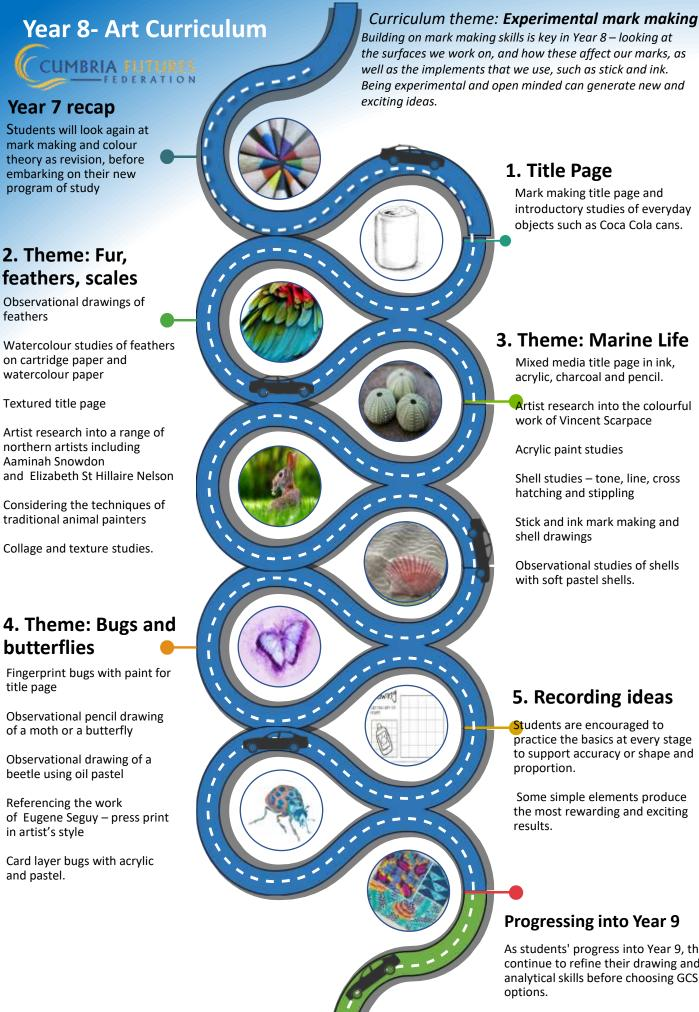
### ART AND DESIGN CURRICULUM THEMES

# Year 7 Positive painter Year 8 Year 10 Experimental mark maker Year 9 Year 11 Independent achiever Year 10

### Cross Curriculum links in Art

- English descriptive language
- Maths- grids drawing and measuring / patterns
- History affecting movements and periods in history/ documenting events in history
- Science- documenting living things and objects for reference
- Music- Synaesthesia sometimes artists can paint music!





## 1. Title Page

Mark making title page and introductory studies of everyday objects such as Coca Cola cans.

## 3. Theme: Marine Life

Mixed media title page in ink, acrylic, charcoal and pencil.

Artist research into the colourful work of Vincent Scarpace

Acrylic paint studies

Shell studies – tone, line, cross hatching and stippling

Stick and ink mark making and shell drawings

Observational studies of shells with soft pastel shells.

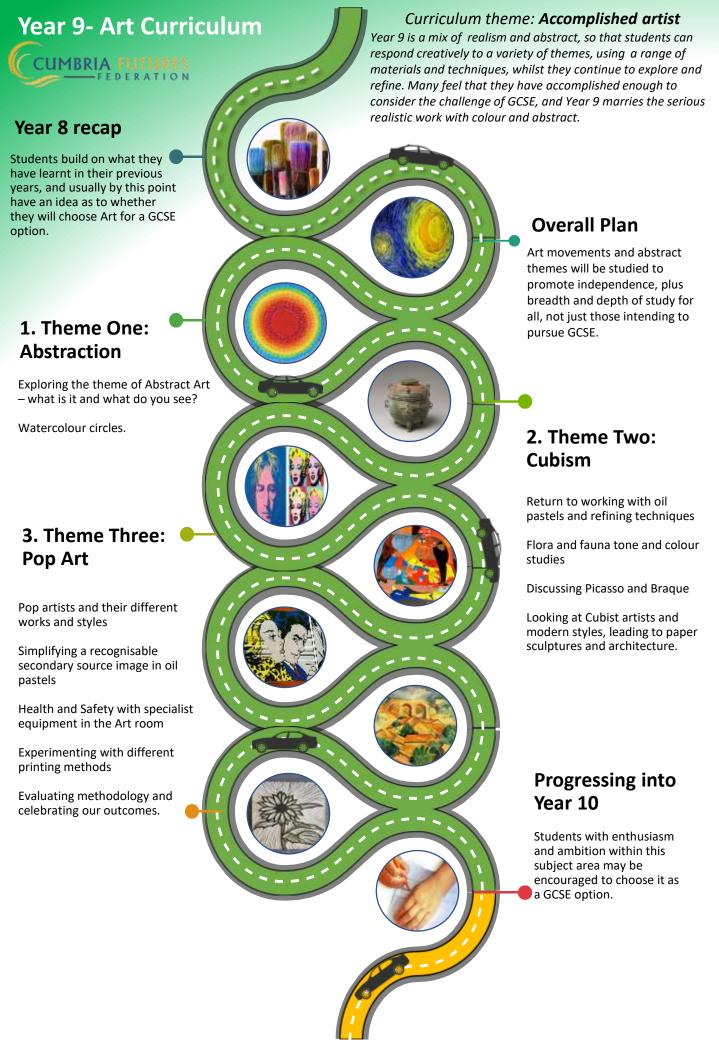
# 5. Recording ideas

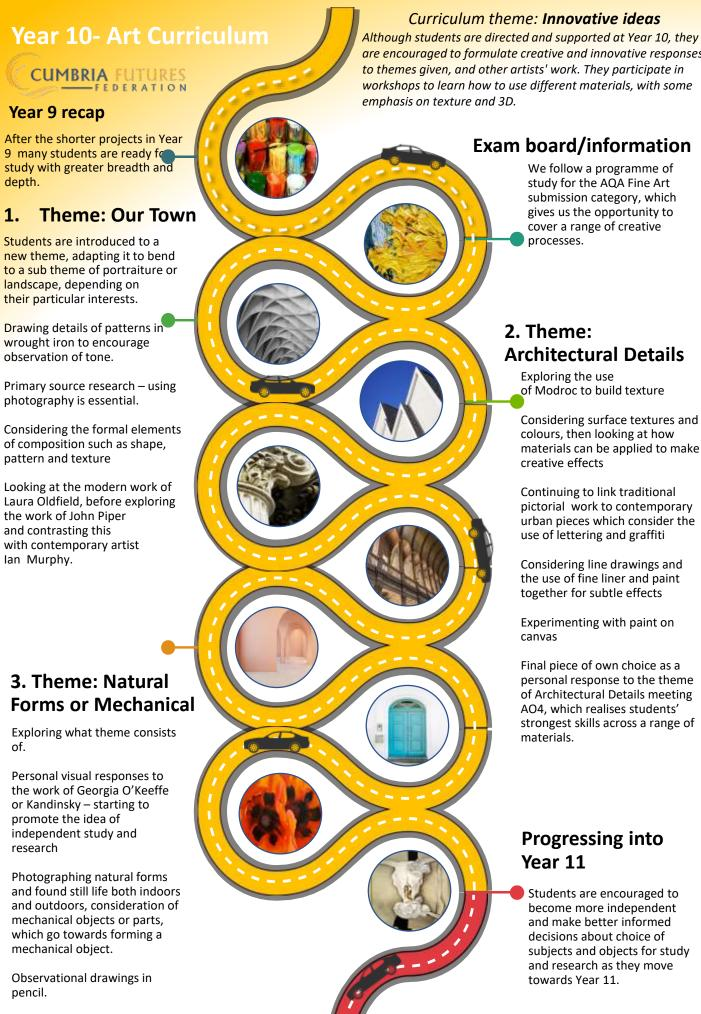
Students are encouraged to practice the basics at every stage to support accuracy or shape and proportion.

Some simple elements produce the most rewarding and exciting results.

## **Progressing into Year 9**

As students' progress into Year 9, they continue to refine their drawing and analytical skills before choosing GCSE options.





are encouraged to formulate creative and innovative responses to themes given, and other artists' work. They participate in workshops to learn how to use different materials, with some

emphasis on texture and 3D.

## **Exam board/information**

We follow a programme of study for the AQA Fine Art submission category, which gives us the opportunity to cover a range of creative processes.

## 2. Theme: **Architectural Details**

Exploring the use of Modroc to build texture

Considering surface textures and colours, then looking at how materials can be applied to make creative effects

Continuing to link traditional pictorial work to contemporary urban pieces which consider the use of lettering and graffiti

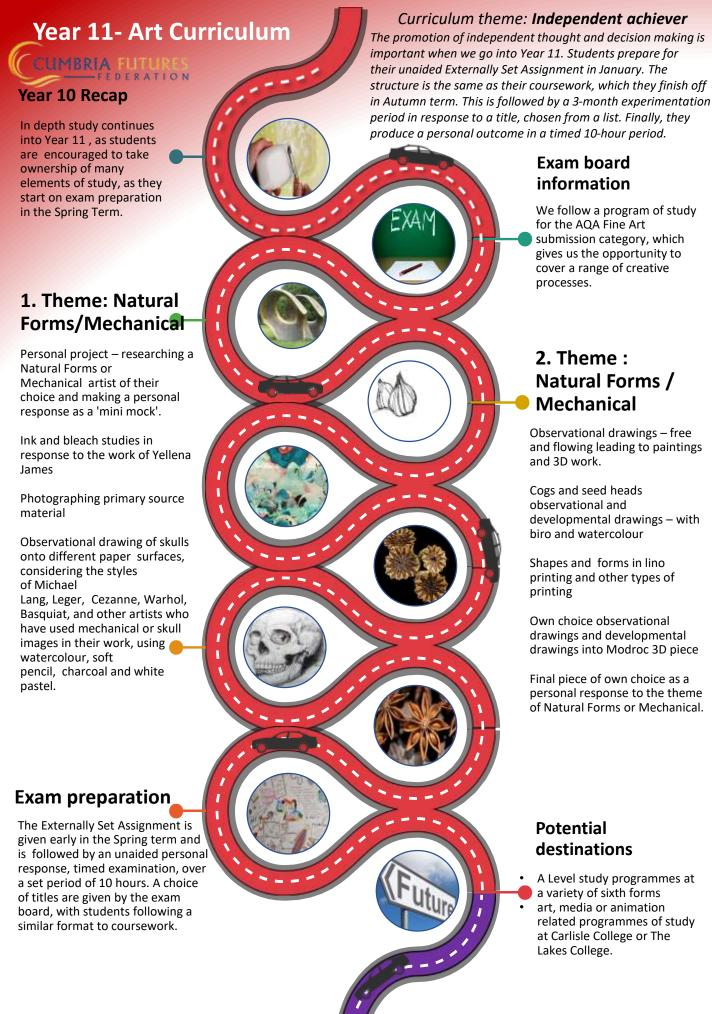
Considering line drawings and the use of fine liner and paint together for subtle effects

Experimenting with paint on canvas

Final piece of own choice as a personal response to the theme of Architectural Details meeting AO4, which realises students' strongest skills across a range of materials.

## **Progressing into** Year 11

Students are encouraged to become more independent and make better informed decisions about choice of subjects and objects for study and research as they move towards Year 11.



## **Exam board** information

We follow a program of study for the AQA Fine Art submission category, which gives us the opportunity to cover a range of creative processes.

## 2. Theme : Natural Forms / Mechanical

Observational drawings - free and flowing leading to paintings and 3D work.

Cogs and seed heads observational and developmental drawings - with biro and watercolour

Shapes and forms in lino printing and other types of printing

Own choice observational drawings and developmental drawings into Modroc 3D piece

Final piece of own choice as a personal response to the theme of Natural Forms or Mechanical.

## **Potential** destinations

- A Level study programmes at a variety of sixth forms
  - art, media or animation related programmes of study at Carlisle College or The Lakes College.